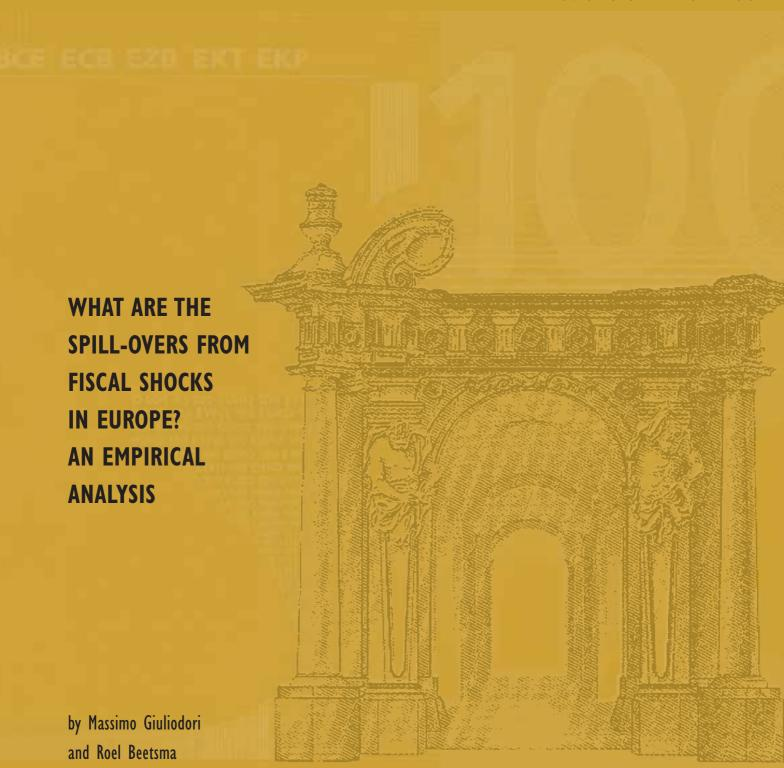


WORKING PAPER SERIES

NO. 325 / MARCH 2004



















NO. 325 / MARCH 2004

WHAT ARE THE
SPILL-OVERS FROM
FISCAL SHOCKS
IN EUROPE?
AN EMPIRICAL
ANALYSIS'

by Massimo Giuliodori² and Roel Beetsma³

This paper can be downloaded without charge from http://www.ecb.int or from the Social Science Research Network electronic library at http://ssrn.com/abstract_id=526988.



- I This research is part of the RTN project "Macroeconomic Policy Design for Monetary Unions", funded by the European Commission (contractnumber HPRN-CT-2002-00237). A large part of this paper was written while Beetsma was a visitor at the Directorate-General for Research of the ECB. He thanks the ECB for the stimulating research environment. We also thank Franc Klaassen for many stimulating discussions and suggestions. Finally, we thank the referee for the ECB Working Paper series and seminar participants at the University of Amsterdam for helpful comments. The views expressed in this paper are those of the authors and do not commit any official institution. The usual disclaimer applies.
 - Mailing address: Department of Economics, University of Amsterdam, Roetersstraat 11, 1018 WB Amsterdam, the Netherlands; Phone: +31.20.5254011; Fax: +31.20.5254254; E-mail: M.Giuliodori@uva.nl.
 - Mailing address: Department of Economics, University of Amsterdam, Roetersstraat 11, 1018 WB Amsterdam, the Netherlands; Phone: +31.20.5255280; Fax: +31.20.5254254; E-mail:R.M.WJ.Beetsma@uva.nl.

© European Central Bank, 2004

Address

Kaiserstrasse 29 $60311\,Frank furt\,am\,Main, Germany$

Postal address

Postfach 16 03 19 60066 Frankfurt am Main, Germany

Telephone

+49 69 1344 0

Internet

http://www.ecb.int

Fax

+49 69 1344 6000

Telex 411 144 ecb d

All rights reserved.

Reproduction for educational and non-

 $commercial \, purposes \, is \, permitted \, provided$ that the source is acknowledged.

The views expressed in this paper do not necessarily reflect those of the European Central Bank.

The statement of purpose for the ECB Working Paper Series is available from the ECB website, http://www.ecb.int.

ISSN 1561-0810 (print) ISSN 1725-2806 (online)

CONTENTS

Abstract		
No	on-technical summary	5
1.	Introduction	7
2.	Analysis of the baseline empirical model	9
	2.1. Baseline estimates	9
	2.2. Stability and robustness	12
	2.3. Alternative identification schemes	13
3.	International spillovers of fiscal shocks	15
	3.1. Effects on aggregate imports	15
	3.2. Effects on bilateral imports	17
4.	Concluding remarks	18
References		
Appendix		
Ta	bles and figures	24
Eu	ropean Central Bank	
wc	orking paper series	35

ABSTRACT

We use a Vector Auto Regression (VAR) analysis to explore the (spill-over) effects of fiscal policy shocks in Europe. To enhance comparability with the existing literature, we first analyse the effects of these shocks at the national level. Here, we employ identification based on Choleski decomposition and a structural VAR, both of which lead to the same results. Then, we turn to study the cross-border spill-overs of fiscal shocks via the trade channel. Fiscal expansions in Germany, France and Italy lead to significant increases in imports from a number of European countries. In order to mimic the case of monetary union, we also shut off the effects via the short-term interest rate and the nominal exchange rate and find a slight strengthening on average of the cross-country spill-overs from a fiscal expansion. These results suggest that it may be worthwhile to further investigate the possibility of enhanced fiscal coordination.

Keywords: Fiscal shocks, fiscal policy, monetary policy, spill-overs, impulse responses.

JEL Codes: E62, E63, F42.

NON-TECHNICAL SUMMARY

Many policy-makers and experts view a tighter co-ordination of fiscal policies as a prerequisite for a well-functioning monetary union in Europe (EMU). With monetary policy attuned to union-wide developments, the burden of macro-economic stabilisation at the national level has been shifted towards fiscal policy. Given the potentially larger role for fiscal stabilisation policies and the ongoing economic integration in Europe, the question about the need for better co-ordination of national fiscal policies rather naturally arises. However, before one can seriously contemplate a tighter co-ordination of fiscal policies at the macro-economic level, it is necessary to assess empirically the importance of the various channels through which cross-border economic spill-overs from national fiscal policies take place. After all, in the absence of any such spill-overs, there would be no scope for gains from fiscal co-ordination. In fact, fiscal co-ordination would be harmful if it prevents countries from attuning fiscal policies to their own specific needs.

There exist a variety of potential channels through which national fiscal policies can affect other countries. First, an increase in public spending could fall directly on foreign products, thereby stimulating the foreign economy. A fiscal expansion could also stimulate domestic economic activity, which in turn leads to more imports from other countries and thus helps to stimulate foreign activity as well. The potential spill-overs from fiscal expansions are not necessarily only positive. A fiscal stimulus could boost national inflation, thereby raising average inflation in the union and thus forcing the ECB to contract monetary policy, with negative consequences for all the union members. A fiscal expansion resulting in higher public debt could push long-term interest rates up, thereby crowding out private investment. In the worst case, the government's finances become unsustainable with the risk of a systemic crisis.

This paper addresses the empirical relevance of fiscal spill-overs operating via the trade channel described above. In particular, we investigate to what extent a fiscal stimulus in one of the major Euro-area economies (Germany, France and Italy) affects imports from other countries in the European Union. While the literature generally finds it difficult to present convincing empirical evidence of fiscal spill-overs, in this paper we draw on recent advances in the empirical literature on the effects of fiscal policy shocks. While this recent literature primarily focuses on the national effects of fiscal policy changes, its methodology naturally lends itself for also exploring the cross-border effects of fiscal policies.

Following the recent literature, we set up a vector auto-regression system in a limited number of key macro-economic variables, to see how these variables react to a discretionary change in fiscal policy. A discretionary change in fiscal policy is a deliberate change in net taxes or in public spending. Hence, it is a change that is not caused by systematic adjustment to other economic variables, in particular the economic cycle. The vector auto-regression is a dynamic system in which the endogenous variables are explained by their own lags, current and lagged values of the other endogenous variables, as well as potential exogenous variables and economic shocks. The latter include the discretionary changes in fiscal policy. The benchmark system includes as endogenous variables the consumer price inflation, government spending, real GDP, net taxes, a short-

term interest rate and the exchange rate. With this benchmark system, we first explore the implications of a discretionary fiscal expansion at the national level. Here we find that, while a reduction in net taxes is most effective at stimulating economic activity in Germany, in the cases of France and Italy, an increase in public spending is the most effective measure. In the case of France, a net tax reduction has no effect at all. Two methods of identifying the discretionary policy changes yield virtually identical results.

We then move on to exploring the international effects of an expansive fiscal policy. We extend the dynamic systems for the large economies by also including their imports from other EU countries. There is no evidence of significant direct effects on imports from government purchases of foreign products. However, in a large number of cases, a discretionary fiscal expansion stimulates imports by the "big three" indirectly via an increase in their economic activity. The effects are both statistically and economically significant in many instances.

Our empirical analysis covers the period 1970 – 1998, that is, the period before European monetary unification. During large parts of this period, countries followed a (partially) independent monetary policy, allowing their central banks to adjust the short-term nominal interest rate and allowing the exchange rate to move in response to shocks. Hence, the fiscal spill-over effects that we find may a priori not be representative of what one can expect under a monetary union. Therefore, we try to mimic over the sample period a situation in which countries have lost their monetary independence. Being part of a monetary union means that countries (largely) lose their influence over the short-run nominal interest rate (which is now set by the ECB) and are subject to a fixed nominal exchange rate. We take the interest rate and nominal exchange rate out of the set of endogenous variables in the vector auto-regressive system and include them as exogenous variables, so that they can no longer be affected by discretionary changes in fiscal policies. Our empirical results show that the fiscal spill-overs via the import channel become on average slightly stronger, although the difference is rather small. This is not surprising, given that many of the counties in the analysis were effectively deprived of their monetary independence during large parts of the sample period, because they tried to keep their exchange rates in the bands of the European Monetary System.

Overall, our analysis suggests that it might be worthwhile to explore further the issue of fiscal co-ordination at the macro-economic level. However, by employing a common empirical specification for the imports of the major countries from the other countries after a discretionary fiscal policy change, we can only expect to uncover suggestive tendencies in the data. To get a firmer grip on the size of the spill-overs via imports and on the differences in the responses of imports from the various countries to a fiscal shock in a large country, a more detailed and country-specific modelling of the import equations would be desirable. This will be an issue for future research.

1. Introduction

With the introduction of monetary union in Europe, the discussion about the need for fiscal policy co-ordination has intensified. While there are many possible aspects to the co-ordination of fiscal policy, this paper focuses on the potential scope for fiscal co-ordination at the macroeconomic level. The Stability and Growth Pact, with its mutual surveillance of countries' public finances, has already provided a step into this direction. However, within the limits provided by the Pact, countries are relatively free to follow their desired fiscal policies. Therefore, many policymakers and experts would like to see a further increase in fiscal co-ordination. Nevertheless, whether enhanced fiscal co-ordination can be useful depends in the first place on the importance of cross-border spill-overs from fiscal policies of European countries. In the absence of such spill-overs, it is hard to make a case for fiscal co-ordination, since the decisions of individual countries would not affect the other countries in the system.³

While in theory national fiscal policies can lead to many potential spill-overs (see, for example, Beetsma et al., 2001), in empirical work it has proved hard to establish clear-cut results in this respect (see McKibbin, 1997). In this paper, we will provide a new attempt based on recent developments in the empirical literature on the effects of fiscal policy shocks. Here, the common approach is to set-up a VAR system with a limited number of key macroeconomic variables and to see how these variables react to a discretionary change in fiscal policy (usually the deficit or taxes and spending considered separately). While this approach primarily focuses on the national effects of fiscal policy changes,⁵ we show that it can also be usefully employed to shed light on the cross-border spill-overs from fiscal policy at the macroeconomic level. In particular, we shall focus on the effect of fiscal impulses in major European economies on the imports from the other economies in the system.⁶ If one finds significant effects here, then this increases the potential scope for the macroeconomic coordination of fiscal policies. Of course, the conceivable macroeconomic spill-overs from fiscal policy are not confined to the trade channel. In particular, a national fiscal expansion or contraction may affect both short- and long-term interest rates, an effect that is transmitted to other countries via the common monetary policy in the Euro-area or the international capital market. We present counterfactual experiments in which we control for the effects via the short-term interest rate.

_

¹ That is, the three-percent deficit limit and the requirement that the countries strive for a cyclically-adjusted budget that is close to balance or in surplus. For a detailed description of the Pact's provisions and the rationales for the pact, see, for example, Artis and Winkler (1998), Beetsma and Uhlig (1999), Debrun (2000) and the articles collected in Brunila et al. (2001).

² The recent failure to impose sanctions on Germany and France for their repeated violations of the Pact's 3% deficit limit, casts doubt on the Pact's ability to sufficiently restrain fiscal policies.

³ For recent analysis on policy coordination, see, for example, Buti et al. (2001) and Beetsma et al. (2001).

⁴ It is impossible to provide an exhaustive list of this recent literature, but examples are Blanchard and Perotti (2002), Perotti (2003), Mountfort and Uhlig (2002), Canova and Pappa (2002), Favero (2001), Fatas and Mihov (2001).

⁵ Exceptions are Van Aarle, Garretsen and Gobbin (2003) and Marcellino (2002).

⁶ We have not included the United Kingdom as a "major economy", because the fiscal data for the U.K. were of very weak quality.

Our empirical analysis suggests that fiscal expansions in the major three Euro-area economies (Germany, Italy and France) can have a significant and substantial influence on the imports from other EU countries. This effect on imports is tightly linked to the influence that a fiscal expansion has on the national economy. A fiscal expansion leads to more imports if it stimulates domestic activity. Any direct spill-overs caused by government purchases of foreign products seem to be unimportant, though. The effectiveness of the different budget components (spending and net taxes) in stimulating domestic activity depends on the specific country under consideration. A discretionary spending increase in Germany has a marginally significant and short-lived effect on its GDP, while a reduction in net taxes has a much stronger effect on its GDP. For Italy, both a spending increase and a net tax reduction lead to a significant rise in its GDP. Finally, for France, a positive spending shock raises its GDP, while a shock in net taxes has no effect at all.

We conduct our analysis for the period 1970 – 1998, that is, the period before European monetary unification. During substantial parts of this period, countries followed a (partially) independent monetary policy, allowing their central banks to adjust the shortterm nominal interest rate and allowing the exchange rate to move in response to shocks. To get a clearer picture of the potential importance of fiscal policy spill-overs under EMU, we therefore attempt to simulate over the sample period a situation in which countries have lost their monetary independence. By taking the interest rate and nominal exchange rate out of the VAR system and including them as exogenous variables, we simulate a situation in which the abovementioned interest rate and nominal exchange rate channels are not operating. The idea is that in EMU, fiscal shocks in an individual country do not affect the nominal exchange rate against Euro-area trading partners, while the effect on the short-run interest rate is relatively small, because the latter is determined at the union level by the ECB. Our empirical results show that the fiscal spill-overs via the import channel become on average slightly stronger.

The remainder of the paper is structured as follows. Section 2 describes our empirical procedure in more detail and sets up the baseline VAR system for France, Germany and Italy. This section focuses only on the domestic effects of fiscal impulses, thereby using a minimal framework from the existing empirical literature. We apply stability tests and a number of robustness checks to assess the adequacy of the model. In particular, we allow for switches in the monetary policy regime during the period under consideration. While the baseline identification is obtained with a recursive ordering, we also explore a structural VAR set-up – without any effects on the results. The next section, Section 3, extends the baseline model for the large economies to include imports from Euro-area trading partners. We consider both the effects on aggregate imports as well as the effects on imports from individual countries. In many cases, we find significant effects of fiscal shocks on imports, even though the exchange rate and the short-run interest rate may adjust in response to the shock. In order to better gauge the fiscal spill-over effects via the trade channel in EMU, this section also considers specifications in which we include the exchange rate and imports as exogenous rather than endogenous variables. Finally, Section 4 concludes the paper.

2. Analysis of the baseline empirical model

In this section, we consider a baseline empirical specification based on the recent literature on the effects of fiscal shocks. This literature largely neglects cross-border effects of fiscal policies. We employ this baseline specification in order to enhance comparability with this literature and to take it as a starting point for the remainder of the analysis, in which we do allow for international spill-overs from fiscal shocks.

The baseline specification is a VAR system in consumer price inflation (π_t), log of real government spending (g_t), log of real GDP (y_t), log of real net taxes (t_t), the money market rate (i_t) and the log of the real effective exchange rate (s_t), where subscript t denotes the period. An exchange rate appreciation corresponds to a larger value of s_t . We include the exchange rate in order to take explicit account of the fact that the economies under consideration are all characterized by a substantial openness. Including the nominal effective exchange rate instead of the real exchange rate did not have any appreciable effect on the results. Data are at a quarterly frequency and the sample period is 1970Q2 - 1998Q4 (see the Appendix for a detailed description of the data). Rather than working with the budget deficit as a single variable, we split it up into government spending and net taxes, because preliminary analysis showed that the dynamic effects of a fiscal expansion through a spending increase or a reduction in net taxes differ substantially.

2.1. Baseline estimates

The VAR system that we estimate is written as:

$$AX_{t} = C(L)X_{t-1} + Bu_{t}, \tag{1}$$

where A is a lower-triangular matrix with the diagonal elements normalised to unity, $X_t = [\pi_t, g_t, y_t, t_t, i_t, s_t]$ ' is the vector of endogenous variables in the system and L is the lag operator with C(L) being the corresponding coefficient matrices. Further, u_t is the (normalised) vector of shocks to the system and C is a diagonal matrix with the standard deviations of the shocks. We thus use a Choleski structure to identify the shocks. Finally, we also include in the system a vector z_t with seasonal dummies, a constant, a time trend and, in the case of Germany, a unification dummy, which takes a value of 1 in 1991Q1

Under the above Choleski identification structure, real government spending is not contemporaneously (within the same quarter) affected by changes in the real activity. Blanchard and Perotti (2002), Perotti (2003), Fatas and Mihov (2001, 2002) make the same assumption. They argue that there is no institutional setting to believe that any spending component reacts automatically to real activity changes. This could be justified by the presence of decision lags as well as the time required to collect information about the state of the economy. The above ordering also implies that there is a contemporaneous effect of

_

⁷ In preliminary analysis we have estimated our VARs in first difference both with and without the imposition of a cointegration relationship between the tax and spending variables as in Blanchard and Perotti (2002). The results are very similar to the ones shown in this section.

output innovations on net taxes. Blanchard and Perotti (2002) impose an elasticity, which they obtain from an estimated response of specific tax components to output fluctuations. Although less sophisticated and maybe less accurate, leaving the relationship between output and net taxes unrestricted seems a reasonable alternative. A similar assumption is made in Fatas and Mihov (2001) and Neri (2001). Further, by ordering net taxes after government expenditure we assume that taxation decisions are taken once expenditure has been decided. This restriction is used in many other studies, including Fatás and Mihov (2001), Blanchard and Perotti (2002), Marcellino (2002), Perotti (2003) and De Arcangelis and Lamartina (2004). Finally, we assume that the money market rate is simultaneously determined by the real and fiscal variables, whereas the latter react sluggishly (after a quarter) to any interest rate movement. This assumption is widely used in the monetary transmission mechanism literature and is generally based on the presence of nominal rigidities and decision lags of the private sector (see, for instance, Peersman and Smets, 2003, and Mojon and Peersman, 2003). The real exchange rate is positioned last, implying that it can be affected by all the variables of the system within the same quarter, as one would expect for a financial variable.

In all our estimations, we set the number of lags in the VAR to six (i.e. one and a half years). The selected number of lags was based on commonly-used criteria such as Schwartz and Akaike, and the need to produce white-noise errors. However, the results show little sensitivity to the selected lag length. Figures 1a-c depict the impulse responses for the variables in the system after a reduction in net taxes or an increase in government spending. In the ensuing discussion, unless explicitly stated otherwise, significance refers to a 10% probability level. In particular, the graphs report the mean impulse response and the confidence bands formed by the 5th and the 95th percentile based on 1,000 Monte Carlo simulations. Further, the size of the impulse is always a one-standard deviation shock of the variable under consideration.

As one would expect, a government spending shock in Germany (see Figure 1a) raises output upon impact, most likely because of the direct contribution of spending to output. However, output quickly falls back and becomes even negative, but not significantly so. Net taxes follow spending and increase significantly, after which they fall back to zero. Upon impact the money market rate increases and becomes significant. However, this effect is only short-lived, which is in line with the fact that inflation does not significantly move and that the significant impact on output is also only short-lived. Figure 1a also shows the impulse responses for Germany after a reduction in net taxes. Output increases and becomes significant after two quarters. In the longer run, output returns to zero. Inflation rises and is just significant after four and six quarters. The money market rate initially falls slightly and then rises to become just significant after six quarters. This moderate response of the money market rate is in line with the rather moderate effect on inflation. Spending and the real effective exchange rate are not significantly affected, although the latter variable rises to a level close to significance.

Figure 1b shows the corresponding impulse responses for France. A spending impulse leads to a significant rise in output, while the increase in net taxes is close to significance. Upon impact, the interest rate is just significant, but the effect has vanished after two

quarters. The movements in both inflation and the real effective exchange rate remain far from significant, though. A discretionary reduction in net taxes neither affects output nor inflation significantly, which might be partly explained by the rise in the money market rate and the appreciation of the real effective exchange rate which becomes significant after two periods.

The impulse responses to a positive spending shock or a discretionary net tax reduction in Italy are reported in Figure 1c. The spending impulse has a significant effect on output, although with a lag of two quarters. It also raises inflation significantly, which prompts a (delayed) monetary contraction (an increase in the short-term interest rate). Net taxes increase over time, but not significantly. Finally, the real effective exchange rate hardly moves. An impulse in net taxes stimulates output. However, output becomes only just significant after a rather long lag of two years. With its fall, the inflation rate exhibits a "price puzzle". Neither public spending, nor the interest rate, react significantly, while the upward movement of the real exchange rate is close to significance after three quarters. This outcome provides weak support for the Mundell-Fleming model, which predicts an appreciation of the exchange rate after a positive fiscal shock under a flexible exchange rate regime.

Table 1 summarizes the information contained in the impulse responses by reporting the impact, maximum and minimum values of the impulse responses to an expansive government spending or net tax reduction shock, together with the period in which the maximum and minimum responses occur. For the net tax reduction we do not report the impact effect, because output can only react with a lag to net taxes, as the latter is ordered after output. To ensure comparability across the various cases, we assume that in each case the size of the shock is equal to one percent of GDP. In the presence of Keynesian multiplier effects, one would expect at least the maximum effect of the increase in government spending on output to be larger than unity. One would also expect it to be larger than the maximum effect of an equal-size reduction in net taxes. We see that in a number of instances the maximum effect and also the impact effect exceed unity. However, there is no evidence that the government spending multiplier exceeds that on net taxes.

We conclude this subsection with an analysis of the forecast error variance decomposition of output at various time horizons. This way, we can assess the relative importance of the different sources of "fundamental" shocks (i.e., the shocks contained in the vector u_t) for the fluctuations in real activity. In particular, we are interested in the contribution of discretionary policy shocks to output variability. We see that for each country, at short horizons the shocks to output explain most of the forecast error variance (see Figure 2). As the forecasting horizon increases, the relative importance of the output shock falls. In particular, and as already expected from the impulse responses seen earlier, the explanatory power of net tax shocks for German output fluctuations rises to reach a maximum of 17% after seven quarters, after which it slightly falls back. The money market rate gains and public spending loses explanatory power as the forecast horizon increases. In contrast, for France, net tax shocks play a negligible role in explaining output fluctuations, while the role of public spending is correspondingly larger, increasing from over 15% after one quarter to over 24% after four years. The role of the money market rate also increases here

over the forecast horizon and becomes even more important than that of public spending. At the end of the forecast horizon, the share of variability in output explained by its own shock has shrunk to just one-third. Finally, for Italy, the explanatory power of public spending fluctuates between 7 and 10% (except for the shortest forecast horizons). The role of net tax shocks is negligible for a horizon of up to one and a half year, after which this source of shocks becomes progressively more important so as to explain almost one-quarter of error variance of output after 4 years. This is largely in conformity with the results for the impulse responses.

2.2. Stability and robustness

We have run stability tests using standard Chow breakpoint and forecast tests on each reduced-form regression of the baseline model, with a breakpoint in 1985Q1. That is, we split the sample in two sub-samples of similar size. The two tests seem to produce somewhat contradicting results (based on a 5% significance level for a one-sided test— see Table 2). In particular, the breakpoint test indicates that in the output equation for Germany, in the government spending and the output equations for France, and the inflation and net tax equations for Italy, there is evidence of instability. On the other hand, the Chow forecast tests run for the same breakpoint cannot reject the stability hypothesis in the vast majority of the reduced-form equations. These findings show that, due to low degrees of freedom for each sub-period, the small sample properties of the test might be problematic.

In order to verify the robustness of the results, we have run the Chow breakpoint test with a different splitting date (1987Q1). This breakpoint corresponds to the time when the currencies in the European Monetary System were generally thought to have acquired a stable value against the German mark and national monetary policies had become subordinated to the German monetary policy. The new results reported in Table 1 provide substantial support in favor of stable relationships.

In view of the possibility that the signing of the Treaty on the European Union (the "Maastricht Treaty") may have constituted a regime shift, we have redone the Chow forecast test, taking 1993Q1 as the breakpoint. There is no evidence of any break in this case, also not for the equations for net taxes and spending. These variables are often thought to be the ones that were most affected by the Treaty.

One possible reason for the instability found in some of the above tests might originate in the monetary regime changes that both France and Italy underwent over the sample period. The latter, in fact, includes the pre-1979 flexible exchange rate regime and the post-1979 period characterised by exchange rate targeting and management of the currency parities, and by a leading role of the German monetary authorities. In order to control for these effects and allowing for potential changes in the monetary reaction functions of the French and Italian central banks, we have included the German money market rate in the baseline model as an exogenous variable. The estimated impulse responses to the fiscal shocks were unaffected, though.

To allow for a more accurate modelling of the monetary reaction functions, we have tried to distinguish the periods in which the French and Italian authorities followed an independent monetary policy from those in which they directly followed the German monetary authority in order to defend the exchange rate parities. In particular, for France we select the "dependent monetary policy" period as the period 1985Q3 and onwards, while for Italy we identify it as the period before 1988Q1-1992Q2 and the period 1997Q1 and onwards. We created a variable that is equal to the German money market rate during the above periods and zero, otherwise. We have then included this proxy as an exogenous variable in the baseline model and checked for changes in the new impulse responses. Our results (not reported here) indicate stability of the responses to this strategy too. While the above periods were selected on the basis of membership of the European Monetary System as well as the absence of major EMS realignments, the results hardly showed any sensitivity to the precise choice of the periods of "monetary dependence". Overall, it seems that the possible instability of some of the equations found above could be the result of the short sub-samples used to run the Chow tests and the correspondingly low number of degrees of freedom.

As a final check on the baseline specification, we also included lagged values of public debt as an exogenous variable into the model. Because public debt for France was only available as of the end of the seventies, this check was confined to the cases of Germany and Italy. The impulse responses were virtually unaffected, while any findings concerning the significance/insignificance of the impulse responses were completely unchanged.⁸

2.3. Alternative identification schemes

In this subsection we test the robustness of the identifying restrictions resulting from the recursive Choleski structure and implement a structural VAR in a manner similar to Blanchard and Perotti (2002), Perotti (2003) and Marcellino (2002). The structural model given in equation (1) is not directly observable, but can be estimated in its reduced-form representation:

$$X_{t} = A^{-1}C(L)X_{t-1} + \varepsilon_{t}, \tag{2}$$

where ε_{i} is the VAR residual vector with full variance-covariance matrix Σ . The resulting relationship between ε_t and the structural shocks u_t is given by

$$A\varepsilon_{t} = Bu_{t}. \tag{3}$$

Identification requires imposing some restrictions on the parameters of A and B. Writing out explicitly the expression in (3), our starting alternative identification scheme is:

⁸ The results are not reported here for the sake of space, but can be obtained upon request from the authors.

$$\begin{bmatrix} 1 & 0 & 0 & 0 & 0 & 0 \\ \alpha_{g\pi} & 1 & 0 & 0 & 0 & 0 \\ 0 & \alpha_{yg} & 1 & \alpha_{yt} & 0 & 0 \\ \alpha_{t\pi} & 0 & \alpha_{ty} & 1 & 0 & 0 \\ \alpha_{i\pi} & \alpha_{ig} & \alpha_{iy} & \alpha_{it} & 1 & \alpha_{is} \\ \alpha_{s\pi} & \alpha_{sg} & \alpha_{sy} & \alpha_{st} & \alpha_{si} & 1 \end{bmatrix} \begin{bmatrix} \varepsilon_t^{\pi} \\ \varepsilon_t^{s} \\ \varepsilon_t^{t} \\ \varepsilon_t^{s} \\ \varepsilon_t^{s} \end{bmatrix} = \begin{bmatrix} \beta_{\pi} & 0 & 0 & 0 & 0 & 0 & 0 \\ 0 & \beta_{g} & 0 & 0 & 0 & 0 & 0 \\ 0 & 0 & \beta_{y} & 0 & 0 & 0 & 0 \\ 0 & 0 & 0 & \beta_{t} & 0 & 0 & 0 \\ 0 & 0 & 0 & 0 & \beta_{t} & 0 & 0 \\ 0 & 0 & 0 & 0 & \beta_{t} & 0 & 0 \\ 0 & 0 & 0 & 0 & 0 & \beta_{s} & 0 \end{bmatrix} \begin{bmatrix} u_t^{\pi} \\ u_t^{g} \\ u_t^{t} \\ u_t^{t} \\ u_t^{s} \end{bmatrix}$$

$$(4)$$

This representation is similar to Perotti (2003), with the only difference that the fiscal rules parameters $\alpha_{t\pi}$, α_{ty} , and $\alpha_{g\pi}$ are left unrestricted, and are not fixed on the basis of external/institutional information. Additionally, the off-diagonal elements of B are all zero, implying that we do not allow for the structural shocks to be correlated. This assumption is consistent with the results of Blanchard and Perotti (2002), Perotti (2003) and Marcellino (2002), who find that the correlation between spending and tax structural shocks is not statistically different from zero. Differently from the recursive structure of the baseline specification, however, in the starting scheme above we allow for feedback effects from the exchange rate to the money market rate ($\alpha_{is} \neq 0$) and the possibility of net taxes to contemporaneously affect real output $(\alpha_{vt} \neq 0)$. In order to have just-identification, consistent with previous studies we abstract from a contemporaneous effect of inflation on output ($\alpha_{y\pi}=0$) and of government spending on net taxes ($\alpha_{tg}=0$). The above system of equations is then solved, and the free coefficients of the model and their standard errors are computed.⁹ In particular, we proceed by starting with the just-identified system given by equation (4), and deleting one by one the insignificant coefficients with the lowest tstatistic.

For each of the three countries, we find that α_{is} and α_{yt} are not statistically different from zero. Hence, the final contemporaneous scheme is equivalent to a Choleski structure, with the only difference that a number of below-diagonal elements are restricted to be zero. Table 3 reports the estimated coefficients (and their respective statistical significance) of the final matrix A and the ones corresponding to the Choleski structure of the baseline model. It is easy to see that the fiscal rule parameters in the two identification schemes are not statistically different from each other. Therefore, not surprisingly, the estimated impulse responses given by the structural model are very similar, if not identical, to the ones of the baseline model. Table 3 also displays the likelihood ratio test for overidentifying restrictions. For all three countries the contemporaneous restrictions implied by the final estimated matrix A are not rejected, as the likelihood ratio test statistic is far from significant. ¹⁰

9

⁹ The optimisation algorithm for computing the free parameters and their standard errors is the BFGS method provided in RATS. In order to make sure that we found a global optimum, we used different starting values and checked the robustness of the estimated parameters.

¹⁰ We have also checked and found that the correlation between the structural spending and net tax shocks is statistically insignificant.

Some of our estimates can be compared to what the literature finds. First, we note that the estimated unrestricted output elasticity of net taxes α_{ry} in Germany is very similar to the value of 0.90 that Perotti (2003) imposes for this elasticity. Moreover, the estimated elasticity of real government spending to inflation is equal to -0.45, which is very close, although not directly comparable, to the one assumed by Perotti (2003). As for the other two countries, for Italy we estimate for this elasticity a value of 0.51 and for France a value of 1.94. The latter is not significantly different from the weighted average of the output elasticities of each single tax category estimated in Giorno *et al.* (1995) and Van den Noord (2000), whereas for Italy our unrestricted approach leads to a significantly smaller elasticity.¹¹

3. International spillovers of fiscal shocks

In this section we examine the cross-border effects of domestic fiscal shocks. To this end, we augment the baseline model of the three largest EMU countries (Germany, France and Italy) with their imports from other EU countries and their respective nominal exchange rates during the pre-EMU period. The effects of a fiscal expansion in a large country on the exports of neighbouring countries may operate via several channels: (a) Part of a public spending increase in the big country falls directly on imports. (b) The fiscal expansion stimulates the big-country economy and, thereby, leads to more imports. (c) The prices of the big-country products increase relative to those of the other countries, thereby leading consumers to substitute imports for locally-produced goods. (d) The increase in economic activity in the big country leads to a reaction of its local monetary policy. The latter may support or offset the fiscal expansion. Provided that expansive fiscal shocks have real effects on the domestic activity of the big country, (a) to (c) lead to an increase of domestic imports from its main trading countries, which in turn 'absorb' part of the fiscal stimulus. The latter effect is reduced or strengthened according to the response of monetary policy, which could substitute or complement the fiscal policy.

3.1. Effects on aggregate imports

First, we extend the baseline specification by including aggregate imports from the EU trading partners, as well as a trade-weighted nominal exchange rate. We use the nominal exchange rate in this case, because below we shall simulate the situation of EMU, where the reaction of the nominal exchange rate to a fiscal shock has been shut off. The new specification follows (1), which we again estimate for each of the large countries Germany, France and Italy. However, now the set of endogenous variables is given by

.

¹¹ The weighted averages of the output elasticities of each individual net tax component estimated by Giorno et al. (1995) (up to 1992) and Van den Noord (2000) (up to 1999) are, respectively, 2.20 and 2.15 for Germany, 2.01 and 1.35 for France, and 1.49 and 1.93 for Italy. These estimates are based on annual data and are not strictly comparable to the ones we estimate above. (Tax elasticity estimates are sensitive to the estimation period, the frequency of the data, and the method applied. As a result the numbers listed here are only indicative.)

¹² For estimates of complementarity/substitutability of reaction functions, see Wyplosz (1999) and Muscatelli, et al. (2004).

 $X_t = [\pi_t, g_t, y_t, m_t, t_t, i_t, e_t]$, where m_t is aggregate real imports of the large country from all EU trading partners in the sample, while e_t is the corresponding trade-weighted average nominal exchange rate. Hence, we assume that imports within the same quarter react to public spending (accounting for the "direct channel" described above) and to output, as is generally the case in Keynesian models. Net taxes are ordered after imports, because we would expect taxes to affect imports with a lag via their effect on output. As before, the short-run interest rate, which can be manipulated almost instantaneously in reaction to developments in the economy, is ordered after all other variables, except for the exchange rate, which as a financial variable can react contemporaneously to all other variables.

Notice that we do not include output of the other countries into the system. The reason is that the resulting structural equation might be misspecified and any response that follows the domestic fiscal shock could be the result of a combination of other factors (the foreign country monetary and fiscal stance, etcetera) that are not directly accounted for. By simply focusing on the bilateral import of the domestic country from other European countries, not only do we directly analyse the dynamics of the "linking" variable, but at the same time we also have a resulting import equation that is well specified. It includes its main determinants, namely domestic output and the general level of prices, the domestic interest rate, and the bilateral exchange rate.

Figure 3 depicts the impulse responses for German aggregate imports resulting from a positive spending shock or a discretionary reduction in net taxes. The impulse responses of the other variables are virtually the same as under the baseline specification and are not reported. Imports increase after a positive spending shock, but not significantly. This suggests that any direct effect of spending on imports (i.e. the government buying products directly from foreign producers) should play only a minor role. Also, the role of the indirect effect running via increased German economic activity seems only of minor importance, most likely owing to the fact that the increase in German GDP is not very significant and only short-lived. A discretionary reduction in net taxes leads to a significant increase in total imports from EU partners, an effect that can be attributed to the significant stimulus of German activity described earlier. Figure 3 also depicts corresponding impulse responses for French and Italian imports as a result of discretionary shocks in these countries' fiscal policies. A positive spending shock in Italy significantly stimulates imports from its European trading partners, while in the case of France a spending shock has an effect on imports that is just significant. The case of a net tax reduction in France is puzzling, however, because it leads to a (marginally) significant fall in imports.

Table 4 gives an indication of the size of the reaction of aggregate imports to a fiscal impulse. In particular, the table reports the maximum (over the impulse response horizon) elasticity of imports with respect to public spending and net taxes. For Germany the elasticity with respect to public spending is estimated at 0.4, while the elasticities with respect to net taxes for France and Italy are of comparable magnitude. A one-percent net tax reduction for Germany leads to an increase in imports of approximately 1 percent, while a one-percent increase in public spending for the other two countries boosts aggregate imports by roughly 2 percent. These figures suggest that the effects of fiscal impulses on imports can in some cases be non-trivial.

One of the objectives of this paper is to assess whether a fiscal stimulus in one of the major EU economies could help to stimulate imports and thus activity in neighbouring economies once European monetary unification has taken place. In EMU, the nominal exchange rate is by definition kept fixed, while the short-run interest rate is determined at the union level by the ECB. To the extent that a German, say, fiscal expansion in EMU leads to a rise in German inflation, it may lead to an increase in the short interest rate. However, the effect is diluted, because the weight of Germany in the ECB's objective should correspond to Germany's share in the Euro-area economy.

We can shed some light on the question what the fiscal spill-overs under EMU are by shutting off the endogenous reaction of the nominal exchange rate and the money market rate to fiscal shocks. To this end, the above baseline models are re-estimated, eliminating the nominal exchange rate and the money market rate equations, while maintaining the lagged values of these two variables in each equation of the system. Figure 3 shows the impulse responses of imports when the money market rate and the effective nominal exchange rate are included as exogenous variables rather than endogenous variables. In all the cases, the new impulse responses remain within the original confidence bands. The most substantial deviation from the original impulse responses is detected for the case of an Italian government spending impulse. The initial increase in imports weakens, while the response substantially exceeds the baseline response after two years.

3.2. Effects on bilateral imports

The dynamics of the aggregate imports described in the previous subsection may hide potentially important differences in the movements of bilateral imports by the major economies (Germany, France and Italy) from the individual countries. Therefore, in this subsection, we replace aggregate imports and the trade-weighted nominal exchange rate by their respective bilateral counterparts. Hence, the vector of endogenous variables now becomes $X_t = \left[\pi_t, g_t, y_t, m_t^i, t_t, i_t, e_t^i\right]$, where m_t^i is the (log) bilateral real import at time t of the major economy from country t, and t is the (log) bilateral nominal exchange rate at time t expressed in units of the currency of country t for each unit of the currency of the large country. For each major economy, we estimate a model for each European trading partner for which we have data on bilateral trade with the major economy (namely all 15 European Union countries, except for Greece, and where we treat Belgium and Luxemburg as one block). Observe that the new specification allows us not only to study the presence of spill-overs, but at the same time to verify if there are asymmetries between countries due to their respective degree of openness, geographical vicinity and other specific aspects.

Figure 4a depicts the impulse responses of bilateral imports against Germany after a discretionary reduction in German net taxes. ¹⁴ For a majority of the countries – Austria,

-

a shock has only a rather short-lived significant effect on German activity and leads only to a significant

¹³ We include only the lagged values of these variables, because in the full system these variables are ordered after imports and thus affect imports only with a lag. This way the experiment is made as similar as possible to the case in which the nominal exchange rate and money market rate are included as endogenous variables.

¹⁴ We do not show the corresponding impulse responses for a positive German spending shock, because such

Belgium/Luxemburg, Denmark, Finland, France, Ireland, Italy and the Netherlands – imports by Germany exhibit a significant increase. For Sweden, Spain and the United Kingdom there are no significant effects and for Portugal the effect is significant in the "wrong" direction. Figure 4b shows the responses of imports to a positive French government spending impulse, while Figure 4c does the same for an Italian government spending increase. For both France and Italy imports from a substantial number of the countries react in a positively significant way to a discretionary government spending increase. We do not report the impulse responses for a reduction in net taxes, because real activity is not significantly affected in France, while it becomes only significant in Italy after a rather long lag. The effects on imports are of correspondingly lesser importance. For completeness, we summarise the effects on the impulse responses of imports in Table 5.

In Figure 4, we also report the impulse responses for imports when we include the interest rate and the nominal exchange rate as exogenous variables, thereby trying to simulate a situation that could more accurately capture the possible spill-overs from fiscal shocks in a monetary union. Figure 4a reports the case of a net tax reduction in Germany. While the new impulse responses always remain within the original confidence bands, the results suggest a strengthening of the spill-over effects on imports from Italy. Figures 4b and 4c show the new impulse responses for a positive spending shock in France and Italy, respectively. In the case of France, the new responses remain within the original confidence bands in all cases, except for imports from Belgium/Luxemburg after two years. Finally, in the case of an Italian spending increase, the new impulse responses differ quite substantially from the original ones in a number of cases. Italian imports from Finland and Sweden exhibit a more persistent increase after the shock, although within the original confidence bands, while for imports from France and Germany the increases are so substantial that the new impulses are outside the original confidence bands three years after the impulse.

4. Concluding remarks

A major policy question concerns the need for the coordination of fiscal policies, now that there is a common monetary policy in the Euro area. However, there can only be a rationale for fiscal coordination, if national fiscal policies have non-trivial effects on other economies. This paper has tried to address this issue empirically, by extending recent analyses of the domestic effects of fiscal impulses to the effects on imports of major EU economies from their trading partners. There exists a variety of potential channels through which a fiscal impulse may affect imports. Yet, it turns out that the main effects run via the stimulus that a fiscal impulse provides to economic activity in the major economies, which in turn leads to more imports from other countries. In many cases this "indirect" channel is relevant, in particular when we consider bilateral imports. By shutting off the effects of the fiscal shocks on the exchange rate and the short-run interest rate, so as to simulate a situation that corresponds more closely to the EMU case, these results are on average somewhat strengthened.

increase in imports from France and Ireland, while for Finland and Portugal imports react with a significant decrease.

Overall, our analysis suggests that it might be worthwhile to explore further the scope for enhanced fiscal coordination at the macroeconomic level. Of course, by imposing a common model on the reaction of major country imports from other countries after a domestic fiscal shock, we can only expect to uncover suggestive tendencies in the data. To get a firmer grip on the size of the spill-overs via imports and on the differences in the responses of imports from the various countries, a more detailed and country-specific modelling of the import equations would be desirable. However, we leave these refinements for further research.

References

Artis, M. and B. Winkler, 1998, The Stability pact: Safeguarding the Credibility of the European Central Bank, *National Institute Economic Review* 163, 87-98.

Blanchard, O.J. and R. Perotti, 2002, An Empirical Characterization of the Dynamic Effects of Changes in Government Spending and Taxes on Output, *Quarterly Journal of Economics* 117, 4, 1329-68.

Beetsma, R., Debrun, X. and F. Klaassen, 2001, Is Fiscal Policy Coordination in EMU Desirable?, *Swedish Economic Policy Review* 8, 1, 57-98.

Beetsma, R. and H. Uhlig, 1999, An Analysis of the Stability and Growth Pact, *Economic Journal* 109, 546-71.

Brunila, A., Buti, M. and D. Franco, 2001, *The Stability and Growth Pact*, Palgrave, Basingstoke.

Buti, M., In't Veld, J. and Roeger, W. (2001), Stabilising Output and Inflation: Policy Conflicts and Co-operation under a Stability Pact, *Journal of Common Market Studies* 39, 821-828.

Canova, F. and E. Pappa, 2002, Price Dispersions in Monetary Unions: the Role of Fiscal Shocks, *CEPR Discussion Paper*, No.3746.

De Arcangelis, G. and S. Lamartina, 2004, Fiscal Shocks and Policy Regimes in Some OECD Countries, in Beetsma, R., Favero, C., Missale, A., Muscatelli, V.A., Natale, P. and P. Tirelli (eds.), *Fiscal Policies, Monetary Policies and Labour Markets. Key Aspects of European Macroeconomic Policies after Monetary Unification*. Cambridge University Press, Cambridge, United Kingdom.

Debrun, X., 2000, Fiscal Rules in a Monetary Union: a Short Run Analysis, *Open Economies Review* 11, 323-58.

Fatas, A. and I. Mihov, 2001, Fiscal Policy and Business Cycles: An Empirical Investigation, *Moneda y Credito* 0, 212, 167-205.

Favero, C.A., 2002, How do European Monetary and Fiscal Authorities Behave?, *CEPR Discussion Paper*, No.3426.

Galí, J. and R. Perotti, 2003, Fiscal Policy and Monetary Integration in Europe, *Economic Policy* 18, 37, 533-572.

Giorno, C., Richardson, P., Rosevaere, D. and P. van den Noord, 1995, Estimating Potential Output, Output Gaps and Structural Budget Balances, *Working Paper*, No.152, OECD.

Marcellino, M., 2002, Some Stylized Facts on Non-Systematic Fiscal Policy in the Euro Area, *CEPR Discussion Paper*, No.3635.

McKibbin, W.J., 1997, Empirical Evidence on International Economic Policy Coordination, Chapter 6, in Fratianni, M., Salvatore D. and J. von Hagen (eds.), *Handbook of Macroeconomic Policy in Open Economies*, Greenwood Press/North Holland.

Mojon, B. and G. Peersman, 2003, A VAR Description of the Effects of Monetary Policy in the Individual Countries of the Euro Area, Chapter 3, in Angeloni, I., Kashyap, A. and B. Mojon (eds.), *Monetary Transmission in the Euro Area*, Cambridge University Press.

Mountfort, A. and H. Uhlig, 2002, What Are the Effects of Fiscal Policy Shocks?, *CEPR Discussion Paper*, No.3338.

Muscatelli, A., Trecroci, C. and P. Tirelli, 2004, Monetary and Fiscal Policy Interactions over the Cycle: Some Empirical Evidence, in Beetsma, R., Favero, C., Missale, A., Muscatelli, V.A., Natale, P. and P. Tirelli (eds.), Fiscal Policies, Monetary Policies and Labour Markets. Key Aspects of European Macroeconomic Policies after Monetary Unification. Cambridge University Press, Cambridge, United Kingdom.

Neri, S., 2001, Assessing the Effects of Monetary and Fiscal Policy, *Discussion Paper*, No.425, Banca d'Italia.

Peersman G. and F. Smets, 2003, The Monetary Transmission Mechanism in the Euro Area: Evidence from VAR analysis, Chapter 2, in Angeloni, I., Kashyap, A. and B. Mojon (eds.), *Monetary Transmission in the Euro Area*, Cambridge University Press.

Perotti, R., 2003, Estimating the Effects of Fiscal Policy in OECD Countries, *Journal of the European Economic Association*, forthcoming.

Van Aarle, B., Garretsen, H. and N. Gobbin, 2003, Monetary and Fiscal Policy Transmission in the Euro-Area: Evidence from a Structural VAR Analysis, *Journal of Economics and Business* 55, 609-638.

Van den Noord, P., 2000, The Size and Role of Automatic Fiscal Stabilizers in the 1990s and Beyond, *Working Paper*, No.230, OECD.

Wyplosz, C., 1999, Economic Policy Coordination in EMU: Strategies and Institutions, *Mimeo*, Graduate Institute of International Studies, Geneva.

Appendix

A. Data sources and description of the data

Data sources are the Business Sector Database (BSDB), the Main Economic Indicators (MEI) and Economic Outlook (EO) of the OECD Statistical Compendium; the International Financial Statistics (IFS) of the International Monetary Fund (IMF) Database; and the Direction of Trade Statistics (DTS).

Fiscal Variables

The BSDB and the IFS contain *quarterly* data for the following:

CGW Government Consumption, Wages **CGNW** Government Consumption, Excluding Wages = Fixed Investment, Government IG **Indirect Taxes** TIND **Subsidies TSUB** Direct Taxes, Business TYB = Direct Taxes, Households TYH

The EO provides time series at *semi-annual* frequency for the following variables:

SSPG = Social Benefits Paid by Government
TRPG = Other Current Transfers Paid by Government
SSRG = Social Security Contributions Received by Government
TRRG = Other Current Transfers Received by Government

Semi-annual data are interpolated to quarterly data, using quadratic matching.

We construct:

PUBLIC SPENDING = CGNW + CGW + IG
REVENUES = TYH + TYB + TIND + SSRG + TRRG
TRANFERS = TSUB + SSPG + TRPG
NET TAXES = REVENUES - TRANFERS

Trade Variables

The bilateral import flows and nominal exchange rates are collected from the DTS. The original data on bilateral imports are expressed in current prices and currencies of the exporting country, and are then all deflated to 1995 with the exporting country GDP deflator.

The aggregate import flows of Germany, France and Italy from the rest of European Union (EU) countries have been calculated by converting the real bilateral import flows above into US dollars, by using the PPP conversion rates for 1995 available in the Penn World Table 6.1.

The trade-weighted nominal exchange rates were calculated by first creating an index (base year 1995 = 100) for each bilateral nominal exchange rate of the major economy versus each of the remaining EU countries. We have then taken a weighted average of these indices using relative weights based on the real bilateral imports expressed in US dollars, as calculated above.

Other Variables

The BSDB, MEI and the IFS contain *quarterly* data for the following:

GDPV = Gross Domestic Product (Market Prices), Volume
PGDP = Deflator for GDP, base year 1995 = 100

MMR = Money Market Rate (line 60b, IFS)

CPI = Consumer Price Index (MEI)

REER = Real Effective Exchange Rate (line 7001K, MEI)

Variables used in the Estimations

log of GDPV y $\log \text{ of CPI} - \log \text{ of CPI}(-1)$ π = level of MMR log of REER log of PUBLIC SPENDING, deflated with PGDP g log of NET TAXES, deflated with PGDP =log of real aggregate imports from the other EU countries m=log of trade-weighted nominal exchange rate versus the other EU countries = \log of real imports from country i m^{l} = \log of nominal exchange rate versus country i

Countries and Samples used for the Estimation

GERMANY = 1970:2 - 1998:4 FRANCE = 1970:2 - 1998:4 ITALY = 1971:1 - 1998:4

Table 1: Output Multipliers of the Fiscal Shocks

	Germany	France	Italy
Government Spending Multiplier			
Impact Size	1.15*	1.52*	0.45
Maximum Size (period)	1.15* (0)	2.75* (8)	1.69* (2)
Minimum Size (period)	-1.97 (12)	1.00 (4)	-1.01 (9)
Government Net Tax Multiplier			
Maximum Size (period)	1.54* (5)	0.07 (4)	3.34* (10)
Minimum Size (period)	0.00(0)	-0.20 (9)	0.00(0)

Notes: The table reports the impact, maximum and minimum output response to a government spending (net tax) expansive shock of a size equal to 1 percent of GDP. Stars indicate statistical significance (see Notes to Figure 1a). The number in round brackets is the quarter in which the maximum or minimum effect occurs.

Table 2: Stability Tests in the Baseline Model

	π	g	у	t	i	S
Chow Breakpoint Test						
•						
Breakpoint: 1985Q1						
Germany	1.19	1.49	2.01*	1.86	1.19	1.61
France	1.12	2.16*	2.18*	1.68	1.73	1.67
Italy	2.70*	1.81	1.56	3.92*	0.92	1.84
Breakpoint: 1987Q1						
Germany	1.17	1.66	1.64	1.49	0.66	1.77
France	0.97	1.29	0.89	0.99	1.30	1.15
Italy	0.97	0.82	1.78	1.44	1.27	1.52
Chow Forecast Test						
Breakpoint: 1985Q1						
Germany	0.96	3.37*	1.56	1.24	0.54	1.61
France	0.56	1.11	2.04	0.94	1.11	1.01
Italy	1.09	0.74	1.97	2.06	0.85	0.84
Breakpoint: 1993Q1						
Germany	1.01	1.39	1.36	0.52	0.60	0.91
France	0.58	1.36	0.44	0.64	1.56	0.77
Italy	0.80	1.01	0.93	1.11	0.69	0.92

Notes: The table displays the statistics from Chow tests (breakpoint and forecast) on each reduced-form equation of the baseline model. The test statistic is distributed according to an F-distribution. The null hypothesis refers to the presence of no structural change. * indicates statistical significance at 5% level.

Table 3: Recursive and Structural VAR Estimates

	Germany		Fra	nce	Italy		
	Choleski	SVAR	Choleski	SVAR	Choleski	SVAR	
	-0.475	-0.475	-0.467*	-0.467*	-0.612*	-0.611*	
$lpha_{_{g\pi}}$	(0.330)	(0.329)	(0.142)	(0.144)	(0.171)	(0.173)	
gn	0.285	0.284	0.153	(0.144)	-0.033	(0.173)	
$lpha_{_{y\pi}}$	(0.170)	(0.175)	(0.114)		(0.109)		
yn	0.170)	0.173)	0.316*	0.286*	0.083	0.088	
$lpha_{_{yg}}$	(0.249^{4})	(0.248^{4})	(0.074)	(0.280°)	(0.060)	(0.056)	
ув	1.724*	1.588*	0.414	(0.070)	-0.488*	-0.473*	
$lpha_{_{t\pi}}$			(0.632)		(0.183)		
- 1π	(0.617) 0.223	(0.599)	-0.444		-0.024	(0.172)	
$lpha_{\scriptscriptstyle tg}$	(0.196)						
ıg		0.072*	(0.452)	1.042*	(0.094)	0.515¥	
$lpha_{\scriptscriptstyle ty}$	0.695*	0.873*	2.158*	1.942*	0.521*	0.515*	
ty	(0.335)	(0.324)	(0.522)	(0.479)	(0.158)	(0.157)	
$lpha_{_{i\pi}}$	0.620*	0.667*	0.712*	0.735*	0.862*	0.877*	
	(0.195)	(0.185)	(0.191)	(0.194)	(0.154)	(0.149)	
$lpha_{\scriptscriptstyle ig}$	0.116*	0.128*	0.276*	0.342*	-0.220*	-0.221*	
18	(0.058)	(0.051)	(0.139)	(0.130)	(0.082)	(0.083)	
$lpha_{iy}$	0.014		0.218		-0.011		
iy	(0.107)		(0.187)		(0.140)		
$lpha_{_{it}}$	0.022		-0.080*	-0.066*	-0.030		
- II	(0.032)		(0.035)	(0.033)	(0.077)		
$lpha_{_{S\pi}}$	0.247		0.488	0.528	-0.298		
$s\pi$	(0.538)		(0.372)	(0.336)	(0.478)		
$lpha_{sg}$	-0.184		-0.070		0.192		
ω_{sg}	(0.156)		(0.253)		(0.249)		
α_{sy}	0.251		-0.124		-0.257		
α_{sy}	(0.280)		(0.333)		(0.249)		
α_{st}	-0.037		-0.001		0.367	0.341	
α_{st}	(0.082)		(0.056)		(0.223)	(0.206)	
α	-0.092		-0.361*	-0.379*	0.238		
α_{si}	(0.241)		(0.167)	(0.153)	(0.264)		
LR Test		4.837		6.139		2.291	
p-value		0.774		0.523		0.970	

Notes: the table shows the estimates of the contemporaneous coefficients (and their respective standard errors in parenthesis) of matrix A. * indicates statistical significance at a 5% level. The selected matrix contains all coefficients that are statistically significant up to a 15% level. The LR Test is a likelihood ratio test for the over-identifying restrictions of the final structural VAR.

Table 4: Maximum elasticities of Aggregate Imports

	Elasticity with respect to		
	public spending	net taxes	
Germany	0.42 (1)	0.90(6)	
France	1.90 (9)	0.37 (15)	
Italy	1.82 (2)	0.52 (5)	

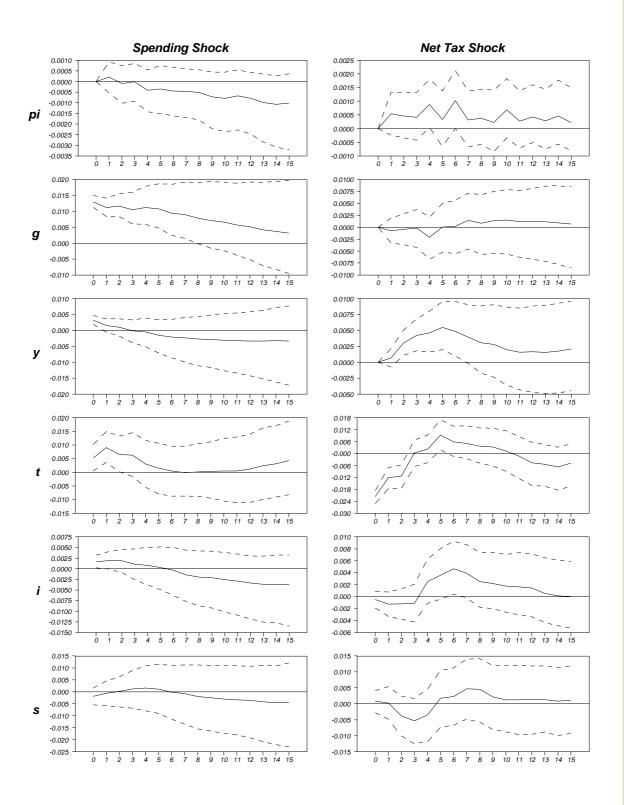
Notes: The number between brackets is the quarter of the impulse response for which the maximum elasticity is reached.

Table 5: Effects of Domestic Fiscal Shocks on Bilateral Imports

	Germany		France		Italy	
	g	t	g	t	g	t
Austria	=	+	=	=	+	=
Belgium/Lux.	=	+	+	=	+	=
Denmark	=	+	=	=	=	+
Finland	-	+	=	=	=	=
France	+	+			+	=
Germany			=	-	+	=
Ireland	+	+	+	+	=	+
Italy	=	+	+	+		
Netherlands	=	+	-	-	+	=
Portugal	-	-	=	=	=	=
Spain	=	=	+/-	=	+	-
Sweden	=	=	+	=	+	=
U.K.	=-	=	=	=	=	+

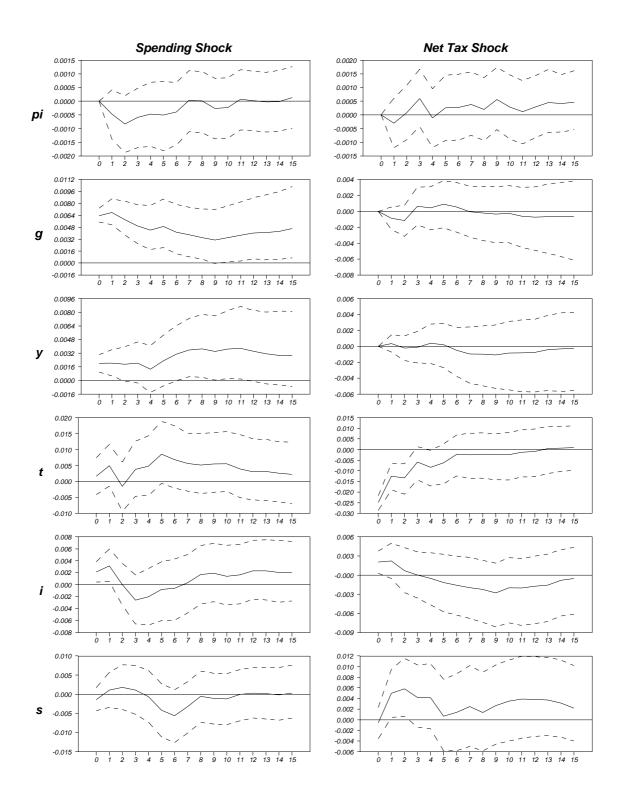
Notes: the column with g(t) summarises the effects of a positive shock to public spending (a discretionary reduction in net taxes) on the bilateral imports from the remaining countries. "+", "-" and "=" respectively stand for a significant increase, a significant decrease or a stable reaction of the bilateral imports. "+/-" indicates a significantly positive response followed by a significantly negative response over the 16 quarter horizon period. Greece is not included.

Figure 1a: Impulse Responses to a Fiscal Expansion for Germany



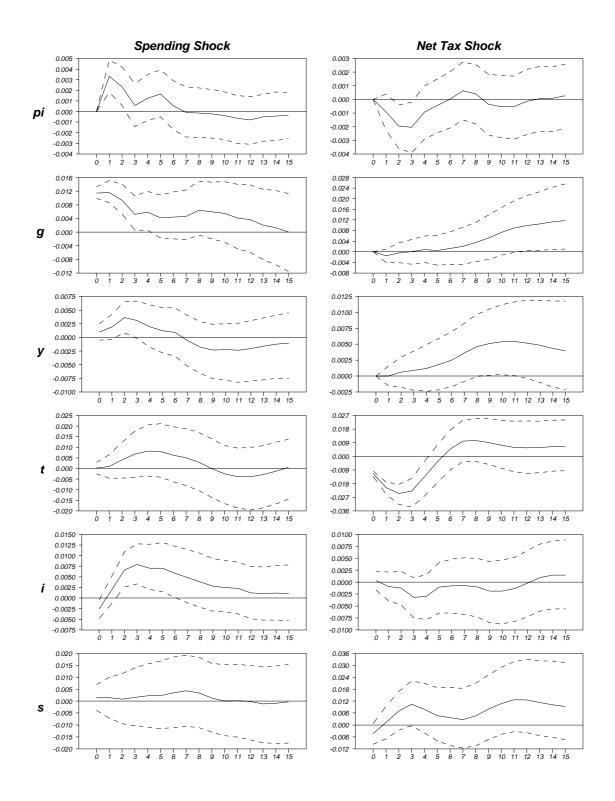
Notes: the graphs report the mean impulse response (solid line) and the 90% confidence band (dashed line) formed by the 5th and the 95th percentile based on 1,000 Monte Carlo simulations.

Figure 1b: Impulse Responses to a Fiscal Expansion for France



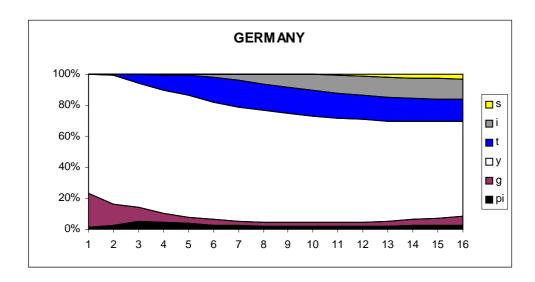
Notes: see Figure 1a.

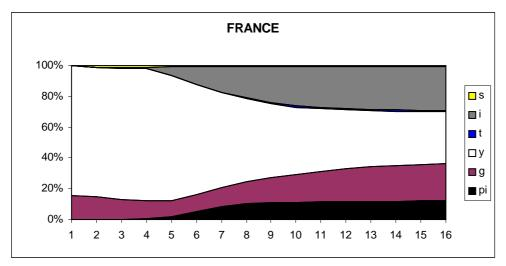
Figure 1c: Impulse Responses to a Fiscal Expansion for Italy



Notes: see Figure 1a.

Figure 2: Forecast Error Variance Decomposition of Output





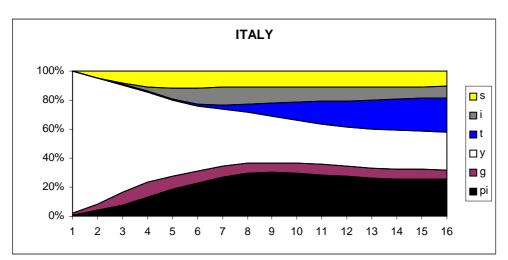
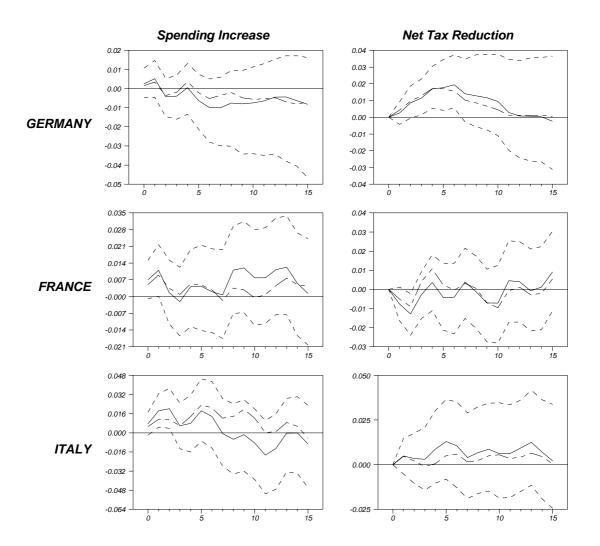
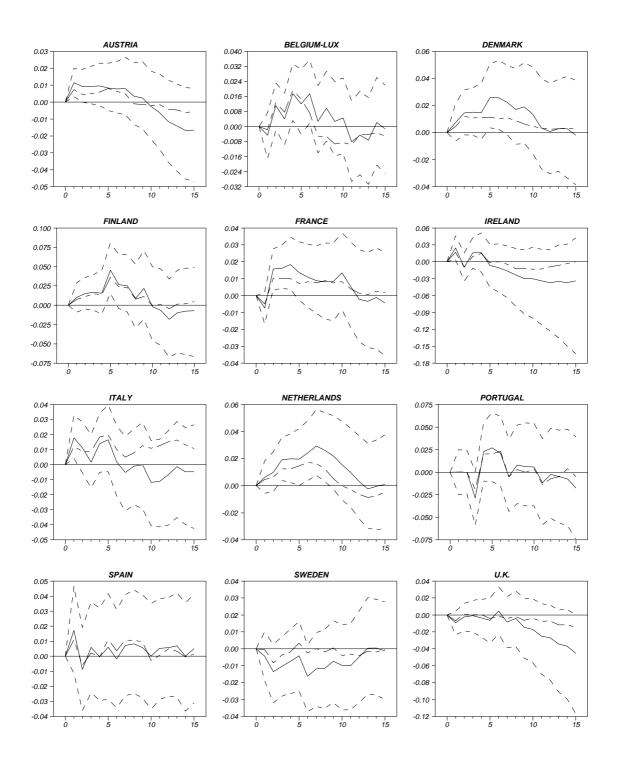


Figure 3: Impulse Responses for Aggregate Imports



Notes: the graphs report the mean impulse response (solid line) and the 90% confidence band (dashed line) formed by the 5th and the 95th percentile based on 1,000 Monte Carlo simulations. The semi-dashed line is the impulse response with the exchange rate and the interest rate exogenous.

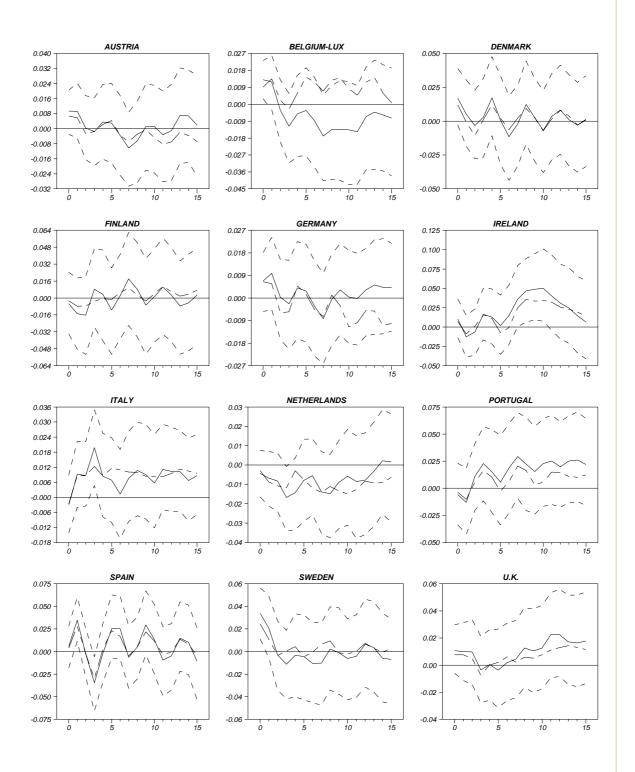
Figure 4a: Impulse Responses Bilateral Imports to Net Tax Reduction Germany



Notes: see Figure 3.

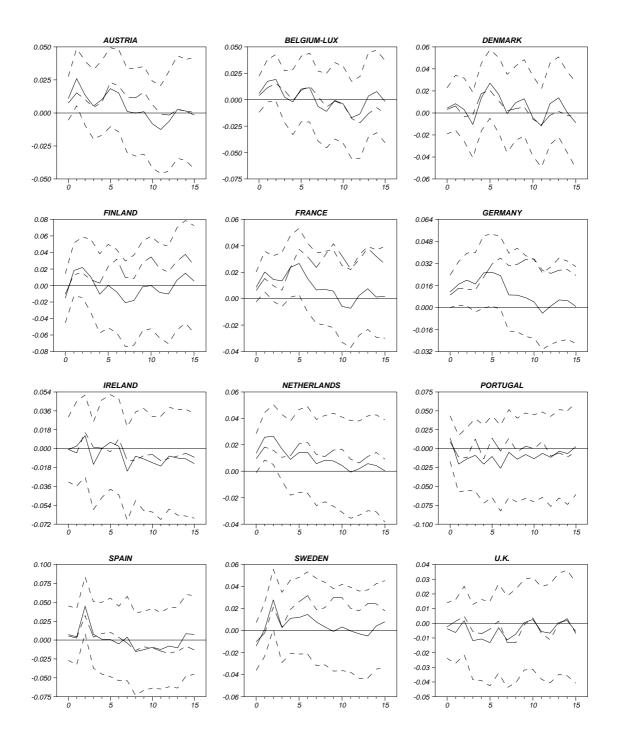
2)

Figure 4b: Impulse Responses Bilateral Imports to Spending Increase France



Notes: see Figure 3.

Figure 4c: Impulse Responses Bilateral Imports to Spending Increase Italy



Notes: see Figure 3.

European Central Bank working paper series

For a complete list of Working Papers published by the ECB, please visit the ECB's website (http://www.ecb.int).

- 202 "Aggregate loans to the euro area private sector" by A. Calza, M. Manrique and J. Sousa, January 2003.
- 203 "Myopic loss aversion, disappointment aversion and the equity premium puzzle" by D. Fielding and L. Stracca, January 2003.
- 204 "Asymmetric dynamics in the correlations of global equity and bond returns" by L. Cappiello, R.F. Engle and K. Sheppard, January 2003.
- 205 "Real exchange rate in an inter-temporal n-country-model with incomplete markets" by B. Mercereau, January 2003.
- 206 "Empirical estimates of reaction functions for the euro area" by D. Gerdesmeier and B. Roffia, January 2003.
- 207 "A comprehensive model on the euro overnight rate" by F. R. Würtz, January 2003.
- 208 "Do demographic changes affect risk premiums? Evidence from international data" by A. Ang and A. Maddaloni, January 2003.
- 209 "A framework for collateral risk control determination" by D. Cossin, Z. Huang, D. Aunon-Nerin and F. González, January 2003.
- 210 "Anticipated Ramsey reforms and the uniform taxation principle: the role of international financial markets" by S. Schmitt-Grohé and M. Uribe, January 2003.
- 211 "Self-control and savings" by P. Michel and J.P. Vidal, January 2003.
- 212 "Modelling the implied probability of stock market movements" by E. Glatzer and M. Scheicher, January 2003.
- 213 "Aggregation and euro area Phillips curves" by S. Fabiani and J. Morgan, February 2003.
- 214 "On the selection of forecasting models" by A. Inoue and L. Kilian, February 2003.
- 215 "Budget institutions and fiscal performance in Central and Eastern European countries" by H. Gleich, February 2003.
- 216 "The admission of accession countries to an enlarged monetary union: a tentative assessment" by M. Ca'Zorzi and R. A. De Santis, February 2003.
- 217 "The role of product market regulations in the process of structural change" by J. Messina, March 2003.

- 218 "The zero-interest-rate bound and the role of the exchange rate for monetary policy in Japan" by G. Coenen and V. Wieland, March 2003.
- 219 "Extra-euro area manufacturing import prices and exchange rate pass-through" by B. Anderton, March 2003.
- 220 "The allocation of competencies in an international union: a positive analysis" by M. Ruta, April 2003.
- 221 "Estimating risk premia in money market rates" by A. Durré, S. Evjen and R. Pilegaard, April 2003.
- 222 "Inflation dynamics and subjective expectations in the United States" by K. Adam and M. Padula, April 2003.
- 223 "Optimal monetary policy with imperfect common knowledge" by K. Adam, April 2003.
- 224 "The rise of the yen vis-à-vis the ("synthetic") euro: is it supported by economic fundamentals?" by C. Osbat, R. Rüffer and B. Schnatz, April 2003.
- 225 "Productivity and the ("synthetic") euro-dollar exchange rate" by C. Osbat, F. Vijselaar and B. Schnatz, April 2003.
- 226 "The central banker as a risk manager: quantifying and forecasting inflation risks" by L. Kilian and S. Manganelli, April 2003.
- 227 "Monetary policy in a low pass-through environment" by T. Monacelli, April 2003.
- 228 "Monetary policy shocks a nonfundamental look at the data" by M. Klaeffing, May 2003.
- 229 "How does the ECB target inflation?" by P. Surico, May 2003.
- 230 "The euro area financial system: structure, integration and policy initiatives" by P. Hartmann, A. Maddaloni and S. Manganelli, May 2003.
- 231 "Price stability and monetary policy effectiveness when nominal interest rates are bounded at zero" by G. Coenen, A. Orphanides and V. Wieland, May 2003.
- 232 "Describing the Fed's conduct with Taylor rules: is interest rate smoothing important?" by E. Castelnuovo, May 2003.
- 233 "The natural real rate of interest in the euro area" by N. Giammarioli and N. Valla, May 2003.
- 234 "Unemployment, hysteresis and transition" by M. León-Ledesma and P. McAdam, May 2003.
- 235 "Volatility of interest rates in the euro area: evidence from high frequency data" by N. Cassola and C. Morana, June 2003.

- 236 "Swiss monetary targeting 1974-1996: the role of internal policy analysis" by G. Rich, June 2003.
- 237 "Growth expectations, capital flows and international risk sharing" by O. Castrén, M. Miller and R. Stiegert, June 2003.
- 238 "The impact of monetary union on trade prices" by R. Anderton, R. E. Baldwin and D. Taglioni, June 2003.
- 239 "Temporary shocks and unavoidable transitions to a high-unemployment regime" by W. J. Denhaan, June 2003.
- 240 "Monetary policy transmission in the euro area: any changes after EMU?" by I. Angeloni and M. Ehrmann, July 2003.
- 241 Maintaining price stability under free-floating: a fearless way out of the corner?" by C. Detken and V. Gaspar, July 2003.
- 242 "Public sector efficiency: an international comparison" by A. Afonso, L. Schuknecht and V. Tanzi, July 2003.
- 243 "Pass-through of external shocks to euro area inflation" by E. Hahn, July 2003.
- 244 "How does the ECB allot liquidity in its weekly main refinancing operations? A look at the empirical evidence" by S. Ejerskov, C. Martin Moss and L. Stracca, July 2003.
- 245 "Money and payments: a modern perspective" by C. Holthausen and C. Monnet, July 2003.
- 246 "Public finances and long-term growth in Europe evidence from a panel data analysis" by D. R. de Ávila Torrijos and R. Strauch, July 2003.
- 247 "Forecasting euro area inflation: does aggregating forecasts by HICP component improve forecast accuracy?" by K. Hubrich, August 2003.
- 248 "Exchange rates and fundamentals" by C. Engel and K. D. West, August 2003.
- 249 "Trade advantages and specialisation dynamics in acceding countries" by A. Zaghini, August 2003.
- 250 "Persistence, the transmission mechanism and robust monetary policy" by I. Angeloni, G. Coenen and F. Smets, August 2003.
- 251 "Consumption, habit persistence, imperfect information and the lifetime budget constraint" by A. Willman, August 2003.
- 252 "Interpolation and backdating with a large information set" by E. Angelini, J. Henry and M. Marcellino, August 2003.
- 253 "Bond market inflation expectations and longer-term trends in broad monetary growth and inflation in industrial countries, 1880-2001" by W. G. Dewald, September 2003.

- 254 "Forecasting real GDP: what role for narrow money?" by C. Brand, H.-E. Reimers and F. Seitz, September 2003.
- 255 "Is the demand for euro area M3 stable?" by A. Bruggeman, P. Donati and A. Warne, September 2003.
- 256 "Information acquisition and decision making in committees: a survey" by K. Gerling, H. P. Grüner, A. Kiel and E. Schulte, September 2003.
- 257 "Macroeconomic modelling of monetary policy" by M. Klaeffling, September 2003.
- 258 "Interest rate reaction functions and the Taylor rule in the euro area" by P. Gerlach-Kristen, September 2003.
- 259 "Implicit tax co-ordination under repeated policy interactions" by M. Catenaro and J.-P. Vidal, September 2003.
- 260 "Aggregation-theoretic monetary aggregation over the euro area, when countries are heterogeneous" by W. A. Barnett, September 2003.
- 261 "Why has broad money demand been more stable in the euro area than in other economies? A literature review" by A. Calza and J. Sousa, September 2003.
- 262 "Indeterminacy of rational expectations equilibria in sequential financial markets" by P. Donati, September 2003.
- 263 "Measuring contagion with a Bayesian, time-varying coefficient model" by M. Ciccarelli and A. Rebucci, September 2003.
- 264 "A monthly monetary model with banking intermediation for the euro area" by A. Bruggeman and M. Donnay, September 2003.
- 265 "New Keynesian Phillips Curves: a reassessment using euro area data" by P. McAdam and A. Willman, September 2003.
- 266 "Finance and growth in the EU: new evidence from the liberalisation and harmonisation of the banking industry" by D. Romero de Ávila, September 2003.
- 267 "Comparing economic dynamics in the EU and CEE accession countries" by R. Süppel, September 2003.
- 268 "The output composition puzzle: a difference in the monetary transmission mechanism in the euro area and the US" by I. Angeloni, A. K. Kashyap, B. Mojon and D. Terlizzese, September 2003.
- 269 "Zero lower bound: is it a problem with the euro area?" by G. Coenen, September 2003.
- 270 "Downward nominal wage rigidity and the long-run Phillips curve: simulation-based evidence for the euro area" by G. Coenen, September 2003.
- 271 "Indeterminacy and search theory" by N. Giammarioli, September 2003.

- 272 "Inflation targets and the liquidity trap" by M. Klaeffling and V. López Pérez, September 2003.
- 273 "Definition of price stability, range and point inflation targets: the anchoring of long-term inflation expectations" by E. Castelnuovo, S. Nicoletti-Altimari and D. Rodriguez-Palenzuela, September 2003.
- 274 "Interpreting implied risk neutral densities: the role of risk premia" by P. Hördahl and D. Vestin, September 2003.
- 275 "Identifying the monetary transmission mechanism using structural breaks" by A. Beyer and R. Farmer, September 2003.
- 276 "Short-term estimates of euro area real GDP by means of monthly data" by G. Rünstler, September 2003.
- 277 "On the indeterminacy of determinacy and indeterminacy" by A. Beyer and R. Farmer, September 2003.
- 278 "Relevant economic issues concerning the optimal rate of inflation" by D. R. Palenzuela, G. Camba-Méndez and J. Á. García, September 2003.
- 279 "Designing targeting rules for international monetary policy cooperation" by G. Benigno and P. Benigno, October 2003.
- 280 "Inflation, factor substitution and growth" by R. Klump, October 2003.
- 281 "Identifying fiscal shocks and policy regimes in OECD countries" by G. de Arcangelis and S. Lamartina, October 2003.
- 282 "Optimal dynamic risk sharing when enforcement is a decision variable" by T. V. Koeppl, October 2003.
- 283 "US, Japan and the euro area: comparing business-cycle features" by P. McAdam, November 2003.
- 284 "The credibility of the monetary policy 'free lunch" by J. Yetman, November 2003.
- 285 "Government deficits, wealth effects and the price level in an optimizing model" by B. Annicchiarico, November 2003.
- 286 "Country and sector-specific spillover effects in the euro area, the United States and Japan" by B. Kaltenhaeuser, November 2003.
- 287 "Consumer inflation expectations in Poland" by T. Łyziak, November 2003.
- 288 "Implementing optimal control cointegrated I(I) structural VAR models" by F. V. Monti, November 2003.
- 289 "Monetary and fiscal interactions in open economies" by G. Lombardo and A. Sutherland, November 2003.

- 290 "Inflation persistence and robust monetary policy design" by G. Coenen, November 2003.
- 291 "Measuring the time-inconsitency of US monetary policy" by P. Surico, November 2003.
- 292 "Bank mergers, competition and liquidity" by E. Carletti, P. Hartmann and G. Spagnolo, November 2003.
- 293 "Committees and special interests" by M. Felgenhauer and H. P. Grüner, November 2003.
- 294 "Does the yield spread predict recessions in the euro area?" by F. Moneta, December 2003.
- 295 "Optimal allotment policy in the eurosystem's main refinancing operations?" by C. Ewerhart, N. Cassola, S. Ejerskov and N. Valla, December 2003.
- 296 "Monetary policy analysis in a small open economy using bayesian cointegrated structural VARs?" by M. Villani and A. Warne, December 2003.
- 297 "Measurement of contagion in banks' equity prices" by R. Gropp and G. Moerman, December 2003.
- 298 "The lender of last resort: a 21st century approach" by X. Freixas, B. M. Parigi and J.-C. Rochet, December 2003.
- 299 "Import prices and pricing-to-market effects in the euro area" by T. Warmedinger, January 2004.
- 300 "Developing statistical indicators of the integration of the euro area banking system" by M. Manna, January 2004.
- 301 "Inflation and relative price asymmetry" by A. Rátfai, January 2004.
- 302 "Deposit insurance, moral hazard and market monitoring" by R. Gropp and J. Vesala, February 2004.
- 303 "Fiscal policy events and interest rate swap spreads: evidence from the EU" by A. Afonso and R. Strauch, February 2004.
- 304 "Equilibrium unemployment, job flows and inflation dynamics" by A. Trigari, February 2004.
- 305 "A structural common factor approach to core inflation estimation and forecasting" by C. Morana, February 2004.
- 306 "A markup model of inflation for the euro area" by C. Bowdler and E. S. Jansen, February 2004.
- 307 "Budgetary forecasts in Europe the track record of stability and convergence programmes" by R. Strauch, M. Hallerberg and J. von Hagen, February 2004.
- 308 "International risk-sharing and the transmission of productivity shocks" by G. Corsetti, L. Dedola and S. Leduc, February 2004.
- 309 "Monetary policy shocks in the euro area and global liquidity spillovers" by J. Sousa and A. Zaghini, February 2004.
- 310 "International equity flows and returns: A quantitative equilibrium approach" by R. Albuquerque, G. H. Bauer and M. Schneider, February 2004.
- 311 "Current account dynamics in OECD and EU acceding countries an intertemporal approach" by M. Bussière, M. Fratzscher and G. Müller, February 2004.

- 312 "Similarities and convergence in G-7 cycles" by F. Canova, M. Ciccarelli and E. Ortega, February 2004.
- 313 "The high-yield segment of the corporate bond market: a diffusion modelling approach for the United States, the United Kingdom and the euro area" by G. de Bondt and D. Marqués, February 2004.
- 314 "Exchange rate risks and asset prices in a small open economy" by A. Derviz, March 2004.
- 315 "Option-implied asymmetries in bond market expectations around monetary policy actions of the ECB" by S. Vähämaa, March 2004.
- 316 "Cooperation in international banking supervision" by C. Holthausen and T. Rønde, March 2004.
- 317 "Fiscal policy and inflation volatility" by P. C. Rother, March 2004.
- 318 "Gross job flows and institutions in Europe" by R. Gómez-Salvador, J. Messina and G. Vallanti, March 2004.
- 319 "Risk sharing through financial markets with endogenous enforcement of trades" by T. V. Köppl, March 2004.
- 320 "Institutions and service employment: a panel study for OECD countries" by J. Messina, March 2004.
- 321 "Frequency domain principal components estimation of fractionally cointegrated processes" by C. Morana, March 2004.
- 322 "Modelling inflation in the euro area" by E. S. Jansen, March 2004.
- 323 "On the indeterminacy of New-Keynesian economics" by A. Beyer and R. E. A. Farmer, March 2004.
- 324 "Fundamentals and joint currency crises" by P. Hartmann, S. Straetmans and C. G. de Vries, March 2004.
- 325 "What are the spill-overs from fiscal shocks in Europe? An empirical analysis" by M. Giuliodori and R. Beetsma, March 2004.

